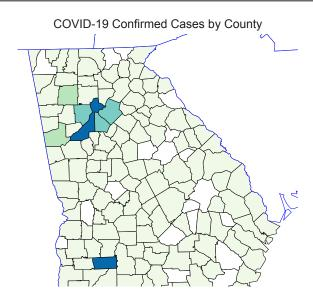
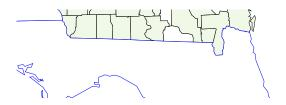
Georgia Department of Public Health COVID-19 Daily Status Report



Georgia Department of Public Health COVID-19 Daily Status Report For: 03/31/2020

These data represent confirmed cases of COVID-19 reported to the Georgia Department of Public Health as of 03/31/2020 11:28:18. A confirmed case is defined as a person who has tested positive for 2019 novel coronavirus.





Count of COVID-19 Confirmed Cases *Based on patient county of residence when known

0 1 - 109 110 - 218 219 - 327 328 - 436 437 - 547

| COVID-19 Confirmed Cases: | No. Cases (%) |
|---------------------------|---------------|
| Total | 3817 (100%) |
| Hospitalized | 818(21.43%) |
| Deaths | 108 (2.83%) |

| COVID-19 Confirmed Cases By County: | No. Cases | No. Deaths |
|-------------------------------------|--------------|---------------|
| Fulton | 547 | 17 |
| Dougherty | 455 | 18 |
| Dekalb | 325 | 3 |
| Cobb | 272 | 11 |
| Gwinnett | 233 | 2 |
| Bartow | 129 | 2 |
| Carroll | 122 | 1 |
| Clayton | 96 | 3 |
| Lee | 85 | 6 |
| Henry | 76 | 2 |
| Cherokee | 74 | 2 |
| Hall | 65 | 0 |
| Clarke | 50 | 5 |
| Douglas | 48 | 1 |
| Fayette | 44 | 4 |
| Forsyth | 43 | 1 |
| Coweta | 40 | 2 |
| Richmond | 40 | 0 |
| Terrell | 39 | 2 |
| Rockdale | 34 | 2 |
| Floyd | 33 | 2 |
| Sumter | 32 | 2 |
| Mitchell | 31 | 1 |
| Newton | 29 | 0 |
| Worth | 29 | 1 |
| Paulding | 28 | 0 |
| Houston | 27 | 2 |
| Early | 26 | 1 |
| Chatham | 25 | 2 |

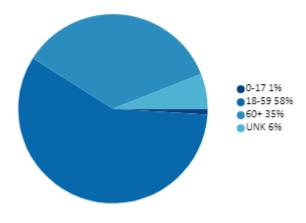
| 1 | ī | ī |
|------------------|----|---|
| Columbia | 23 | 0 |
| Lowndes | 21 | 1 |
| Bibb | 20 | 0 |
| Muscogee | 19 | 0 |
| Tift | 19 | 0 |
| Barrow | 18 | 2 |
| Glynn | 17 | 0 |
| Gordon | 16 | 1 |
| Polk | 15 | 0 |
| Troup | 15 | 1 |
| Colquitt | 14 | 0 |
| Crisp | 14 | 0 |
| Oconee | 14 | 0 |
| Laurens | 13 | 0 |
| Spalding | 13 | 0 |
| Coffee | 11 | 0 |
| Dawson | 10 | 0 |
| Whitfield | 10 | 1 |
| Ware | 9 | 0 |
| Burke | 8 | 0 |
| Calhoun | 8 | 0 |
| Lumpkin | 8 | 0 |
| Seminole | 8 | 0 |
| Thomas | 8 | 0 |
| | 7 | 0 |
| Bryan Decatur | 7 | 0 |
| Greene | 7 | 0 |
| Jackson | 7 | |
| Peach | 7 | 1 |
| | | |
| Butts | 6 | 0 |
| Dooly | 6 | 0 |
| Meriwether | 6 | 0 |
| Miller | 6 | 0 |
| Pickens | 6 | 1 |
| Walton | 6 | 0 |
| Liberty | 5 | 0 |
| Randolph | 5 | 0 |
| Schley | 5 | 0 |
| Upson | 5 | 0 |
| Baker | 4 | 1 |
| Baldwin | 4 | 1 |
| Camden | 4 | 0 |
| Clay | 4 | 0 |
| Effingham | 4 | 0 |
| Fannin | 4 | 0 |
| Franklin | 4 | 0 |
| Haralson | 4 | 0 |
| | | _ |

| Harris | 4 | U |
|---------------|---|---|
| Hart | 4 | 0 |
| Lincoln | 4 | 0 |
| Monroe | 4 | 0 |
| Murray | 4 | 0 |
| Stephens | 4 | 0 |
| Banks | 3 | 0 |
| Ben Hill | 3 | 0 |
| Catoosa | 3 | 0 |
| Chattooga | 3 | 0 |
| Irwin | 3 | 0 |
| Jones | 3 | 0 |
| Lamar | 3 | 0 |
| Madison | 3 | 1 |
| Mcduffie | 3 | 0 |
| Pierce | 3 | 0 |
| Pulaski | 3 | 0 |
| Toombs | 3 | 0 |
| Turner | 3 | 0 |
| Warren | 3 | 0 |
| White | 3 | 0 |
| Appling | 2 | 0 |
| Brooks | 2 | 0 |
| | | |
| Bulloch | 2 | 0 |
| Dodge | 2 | 0 |
| Habersham | 2 | 0 |
| Jasper | 2 | 0 |
| Jefferson | 2 | 0 |
| Macon | 2 | 0 |
| Morgan | 2 | 0 |
| Pike | 2 | 0 |
| Rabun | 2 | 0 |
| Tattnall | 2 | 0 |
| Taylor | 2 | 0 |
| Twiggs | 2 | 0 |
| Washington | 2 | 0 |
| Wilkes | 2 | 0 |
| Bacon | 1 | 0 |
| Berrien | 1 | 0 |
| Bleckley | 1 | 0 |
| Candler | 1 | 0 |
| Chambers | 1 | 0 |
| Charlton | 1 | 0 |
| Chattahoochee | 1 | 0 |
| Clinch | 1 | 0 |
| Cook | 1 | 0 |
| Dade | 1 | 0 |
| Gilmer | 1 | 0 |

| Grady | 1 | 0 |
|--|-----|---|
| Heard | 1 | 1 |
| Jeff Davis | 1 | 0 |
| Jenkins | 1 | 0 |
| Johnson | 1 | 0 |
| Long | 1 | 0 |
| Mcintosh | 1 | 0 |
| Oglethorpe | 1 | 0 |
| Screven | 1 | 0 |
| Stewart | 1 | 0 |
| Talbot | 1 | 0 |
| Webster | 1 | 0 |
| Wheeler | 1 | 0 |
| Wilcox | 1 | 0 |
| Wilkinson | 1 | 0 |
| Unknown | 159 | 1 |
| *Based on patient county of residence when known | | |

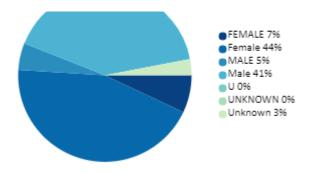
| COVID-19 Testing By Lab Type: | No. Pos. Tests | Total Tests |
|----------------------------------|-------------------|----------------|
| Commercial Lab | 3491 | 14260 |
| Gphl | 326 | 1921 |

COVID-19 Confirmed Cases by Age Group



COVID-19 Confirmed Cases by Sex





COVID-19 Deaths in Georgia

| Age | Gender | County | Underlying |
|-----|--------|----------|------------|
| 95 | Male | BAKER | Unk |
| 53 | Male | BALDWIN | Yes |
| 66 | Male | BARROW | Yes |
| 91 | Female | BARROW | Yes |
| 69 | Male | BARTOW | Yes |
| 85 | Male | BARTOW | Unk |
| | Male | CARROLL | Unk |
| 84 | Female | CHATHAM | Yes |
| 83 | Male | CHATHAM | Yes |
| 78 | Female | CHEROKEE | Yes |
| 67 | Female | CHEROKEE | Yes |
| 78 | Female | CLARKE | Yes |
| 89 | Female | CLARKE | No |
| 78 | Female | CLARKE | Unk |
| 79 | Male | CLARKE | Yes |
| 60 | Male | CLARKE | Yes |
| 69 | Male | CLAYTON | Yes |
| 82 | Male | CLAYTON | Yes |
| 47 | Male | CLAYTON | Yes |
| 67 | Male | COBB | No |
| 82 | Male | COBB | Unk |
| 85 | Female | COBB | Yes |
| 67 | Female | COBB | Yes |
| 67 | Male | COBB | Yes |
| 77 | Male | COBB | Yes |
| | Male | COBB | Unk |
| 82 | Male | COBB | Yes |
| 63 | Female | COBB | Yes |
| 68 | Male | COBB | Yes |
| 56 | Male | COBB | No |
| 77 | Male | COWETA | Yes |
| 42 | Female | COWETA | Yes |
| 91 | Female | DEKALB | Unk |
| | 1 | | |

| 31 | Male | DEKALB | Yes |
|-------------|--------|-----------|-----|
| 65 | Female | DEKALB | Yes |
| 65 | Male | DOUGHERTY | Yes |
| 45 | Female | DOUGHERTY | Yes |
| 69 | Female | DOUGHERTY | Yes |
| 42 | Female | DOUGHERTY | Yes |
| 66 | Female | DOUGHERTY | Yes |
| 43 | Female | DOUGHERTY | Yes |
| 79 | Male | DOUGHERTY | Yes |
| 78 | Male | DOUGHERTY | Unk |
| 67 | Female | DOUGHERTY | Unk |
| 85 | Female | DOUGHERTY | Unk |
| 87 | Female | DOUGHERTY | Unk |
| 53 | Female | DOUGHERTY | Yes |
| 61 | Female | DOUGHERTY | Yes |
| 66 | Female | DOUGHERTY | Yes |
| | Male | DOUGHERTY | Unk |
| 92 | Female | DOUGHERTY | Unk |
| 77 | Male | DOUGHERTY | Unk |
| 84 | Male | DOUGHERTY | Unk |
| 66 | Male | DOUGLAS | No |
| 48 | Female | EARLY | Yes |
| 51 | Female | FAYETTE | No |
| 79 | Male | FAYETTE | Yes |
| 83 | Male | FAYETTE | Yes |
| 77 | Female | FAYETTE | Yes |
| 75 | Male | FLOYD | Yes |
| 65 | Female | FLOYD | Yes |
| 87 | Male | FORSYTH | Unk |
| 62 | Male | FULTON | Yes |
| 66 | Female | FULTON | Unk |
| 58 | Male | FULTON | Yes |
| 68 | Female | FULTON | Yes |
| 70 | Female | FULTON | Yes |
| 33 | Male | FULTON | Unk |
| 70 | Female | FULTON | Yes |
| 90 | Female | FULTON | Unk |
| 63 | Male | FULTON | Yes |
| 68 | Male | FULTON | Yes |
| | Female | FULTON | Unk |
| | Male | FULTON | Yes |
| 82 | Male | FULTON | Unk |
| 78 | Male | FULTON | Unk |
| 81 | Male | FULTON | Yes |
| 62 | Male | FULTON | Yes |
| 85 | Male | FULTON | Unk |
| 78 | Male | GORDON | Yes |
| 69 | Female | GWINNETT | Yes |

| | 1 | + | |
|----|--------|-----------|-----|
| 85 | Female | GWINNETT | Yes |
| 76 | Female | HEARD | Unk |
| 80 | Male | HENRY | Yes |
| 73 | Male | HENRY | Unk |
| 64 | Male | HOUSTON | Yes |
| 85 | Male | HOUSTON | Unk |
| 64 | Female | LEE | Yes |
| 58 | Male | LEE | Yes |
| 55 | Female | LEE | Yes |
| 49 | Male | LEE | Yes |
| 68 | Female | LEE | Yes |
| 54 | Male | LEE | Yes |
| 66 | Male | LOWNDES | Yes |
| 71 | Male | MADISON | Yes |
| 89 | Female | MITCHELL | Yes |
| 29 | Female | PEACH | Unk |
| 76 | Female | PICKENS | Yes |
| 57 | Female | ROCKDALE | Yes |
| 44 | Female | ROCKDALE | Yes |
| 73 | Male | SUMTER | Yes |
| 73 | Male | SUMTER | Yes |
| 75 | Male | TERRELL | Yes |
| 73 | Female | TERRELL | Unk |
| 61 | Female | TROUP | Yes |
| 67 | Male | UNKNOWN | Unk |
| 93 | Male | WHITFIELD | Yes |
| 48 | Male | WORTH | Unk |

Report Generated On: 03/31/2020 11:28:18